



OUR VISION

India has a vast potential to be a global manufacturer with its huge young workforce. Our vision is to create a world class infrastructure to skill and enhance the talent of our youths and entrepreneurs to transform India into a modern yet competitive manufacturing hub.





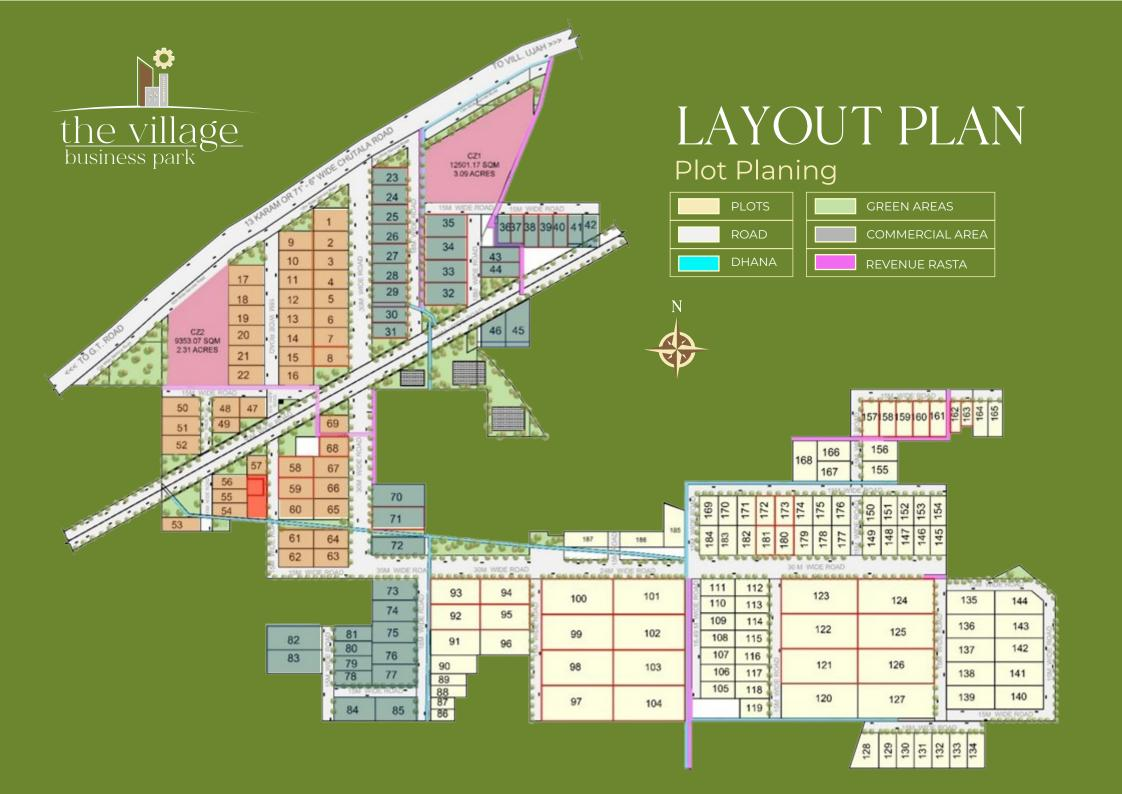
Panipat (Haryana) is a renowned Textile manufacturing hub, famous for the production of curtains, blankets, bedding, carpets and other home furnishing products catering to domestic and overseas markets.

THE VILLAGE BUSINESS PARK is an Industrial plotting colony which is duly approved by DTCP Haryana. The Township is spread over an area of more than 100 acres.

The township offers a wide range of plots ranging from 466 Sq Meters (576.43 Sq Yards) to 4399 Sq Meters (5189.84 Sq Yards). Located on Chautala Road, opposite sector 29, Part 2, HUDA, Panipat (Haryana)

Our Commitment to the Environment

- ★ A lot of Green Area & Green Belts
- ★ Conservation of rain water
- \star Recycling of waste water
- **★** Wider spaces & roads





AMENITIES

High Security and Barriers at the Main Entrance

CAT VI cable for internet and communication

Sewage treatment plant

Underground water & drainage facilities

Dedicated Electrical sub station area

Commercial space within the township

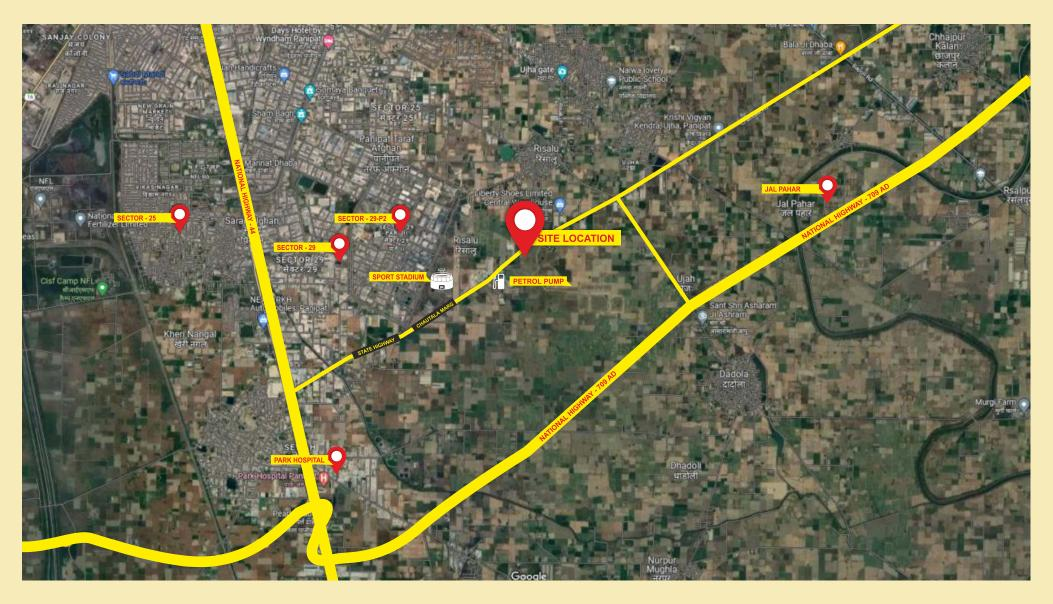
Proper Rain water Harvesting

PROJECT USP

- Each plot and the entire township is Mahavastu Compliant for growth and prosperity
- Best location connected to NH 44 (Delhi Srinagar Highway), NH 352 (Rohtak Highway connecting to NH 48 Delhi Jaipur Highway), NH709AD (Panipat Khatima Highway) connecting UP
- All sizes of plots starting from 466 Sq Meters (576.43 Sq Yards) to 4399 sq Meters (5189.84 Sq Yards)
- Gated Industrial Township
- Proper wide roads
- Well planned green areas
- Proper street lights
- Safety and Trust
- Brand value and transparency



CONNECTIVITY ADVANTAGE



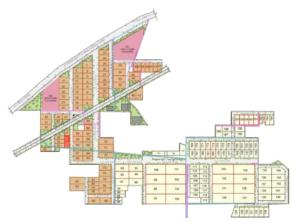
BIRD'S EYE VIEW















"GREEN REFUGE AREAS"

"BIG 30 METER & 15 METER WIDE ROAD NETWORKS"

"STATE OF ART INFRASTRUCTURE"

Notes:		
		<u> </u>



The Village Business Park The Village Business Park							The Village Business Park																
		Dimensio	n (Sq.Mtr.)			PL	.C			Dimensio	n (Sq.Mtr.)			PI	LC			Dimensio	n (Sq.Mtr.)			PL	.C
SI	Plot No.	Laureth	Ducadah	Size (Sq.Mtr.)	Size (Sq.Yds.)	30 Meter @ 5%	Corner @ 5%	SI	Plot No.			Size (Sq.Mtr.)	Size (Sq.Yds.)	30 Meter @ 5%	Corner @ 5%	SI	Plot No.			Size (Sq.Mtr.)	Size (Sq.Yds.)	30 Meter @ 5%	Corner @ 5%
No	1	Length	Breadth	1215 12	1572.00	V	V	No	2.5		Breadth	640.54				No		Length	Breadth	1000 10	2240.04	.,	
2	_	44.55	29.52	1315.12 1094.15	1572.88		Yes NA	36			16.73	618.51	739.74		TBC	71	71	67.05	28.91	1938.42	2318.34		NA
3			24.56 24.56	1094.15	1308.60 1308.60		NA	37			16.73 42.00	618.51	739.74		NA	72	72	67.05	23.21	1556.23	1861.25		Yes
4			24.56	1094.15	1308.60		NA	38 39				783.30	936.83		NA NA	73 74	73 74	56.78 56.78	27.16	1542.14 1542.14	1844.41		Yes NA
5			24.56	1094.15	1308.60		NA	40			42.00	783.30	936.83		NA NA	75		56.78	27.16 27.16	1542.14	1844.41		NA
6			24.56	1094.15	1308.60		NA					783.30	936.83		NA NA	76					1844.41		NA
7			24.56	1094.15	1308.60		NA	41				704.98 690.85	843.16 826.26		TBC	77	76	56.78 56.78	27.16 27.16	1542.14 1542.14	1844.41		
8			24.56	1094.15	1308.60		Yes	42			er site 19.10	944.11	1129.16		TBC	78	77	48.65	18.87	918.03	1844.41 1097.96		Yes Yes
9			24.56	1094.15	1308.60		Yes	43				944.11	1129.16		Yes	79	78	48.65	18.87	918.03	1097.96		NA NA
10			24.56	1094.15	1308.60		NA	45			er site	1650.96	1974.55		TBC	80	80	48.65	18.87	918.03	1097.96		NA
11	11		24.56	1094.15	1308.60		NA	45			er site	1123.49	1343.69		Yes	81	81	48.65		918.03	1097.96		TBC
12			24.56	1094.15	1308.60		NA	47				904.19	1081.41		Yes	82	82	70.41	30.18	2124.97	2541.47		TBC
13			24.56	1094.15	1308.60		NA	48				904.19	1081.41		Yes	83	83	70.41	30.18	2124.97	2541.47		TBC
14	14		24.56	1094.15	1308.60		NA	49				672.22	803.97		Yes	84	84	52.72	30.16	1590.04	1901.68		Yes
15			24.56	1094.15	1308.60		NA	50				1201.14	1436.56		Yes	85	85	52.72	30.16	1590.04	1901.68		Yes
16			24.56	1094.15	1308.60		Yes	51				1201.14	1436.56		NA NA	86	86	30.88	15.09	465.98	557.31		TBC
17			25.54	1184.29	1416.41		Yes	52				1201.14	1436.56		Yes	87	87	30.88	15.09	465.98	557.31		NA
18			25.54	1184.29	1416.41		NA	53				890.91	1065.53		TBC	88	88	45.97	15.09	693.69	829.65		NA
19			25.54	1184.29	1416.41		NA	54			er site	796.11	952.15		NA NA	89	89	45.97	15.09	693.69	829.65		NA
20			25.54	1184.29	1416.41		NA	55				798.78	955.34		NA	90	90	59.38	23.47	1393.65	1666.80		NA
21	21		25.54	1184.29	1416.41		NA	56				798.78	955.34		Yes	91	91	63.22	32.41	2048.96	2450.56		NA
22			25.54	1184.29	1416.41		Yes	57				617.20	738.18		NA	92	92	63.22	32.41	2048.96	2450.56		NA
23			22.12	1003.14	1199.76		Yes	58				1194.29	1428.38		Yes	93	93	63.22	32.41	2048.96			Yes
24			25.00	1133.75	1355.97		NA	59				1194.29	1428.38		NA	94	94	63.22	32.41	2048.96	2450.56		Yes
25			25.00	1133.75	1355.97	Yes	NA	60				1194.29	1428.38		Yes	95		63.22	32.41	2048.96			NA
26			25.00	1133.75	1355.97		NA	61					1260.08		Yes	96		63.22	32.41	2048.96	2450.56		TBC
27	27		25.00	1133.75	1355.97	Yes	NA	62				1053.58	1260.08		Yes	97	97	91.41	45.26	4137.22	4948.11		TBC
28	28	45.35	25.00	1133.75	1355.97	Yes	NA	63				1053.58	1260.08		Yes	98	98	91.41	45.26	4137.22	4948.11	NA	NA
29			25.00	1133.75	1355.97	Yes	NA	64				1053.58	1260.08		Yes	99	99	91.41	45.26	4137.22	4948.11		NA
30	30	45.35	19.88	901.56	1078.26	Yes	NA	65				1194.29	1428.38	Yes	Yes	100	100	91.41	45.26	4137.22	4948.11	Yes	Yes
31	31		19.88	901.56	1078.26	Yes	Yes	66				1194.29	1428.38		NA	101	101	91.41	45.26	4137.22	4948.11		Yes
32			28.97	1566.99	1874.12	NA	Yes	67				1194.29	1428.38		NA	102	102	91.41	45.26	4137.22	4948.11		NA
33	33	54.09	28.97	1566.99	1874.12	NA	NA	68				930.43	1112.80		NA	103	103	91.41	45.26	4137.22	4948.11	NA	NA
34	34	54.09	28.97	1566.99	1874.12	NA	NA	69			22.29	824.95	986.64		Yes	104	104	91.41	45.26	4137.22	4948.11	NA	ТВС
35	35	54.09	28.97	1566.99	1874.12	NA	Yes	70			28.91	1938.42	2318.34		ТВС	105	105	43.95	21.79	957.67	1145.37	NA	TBC



			The Villa	ge Busines	s Park						The Villa	ige B
		Dimensio	n (Sq.Mtr.)			PL	.C			Dimensio	n (Sq.Mtr.)	
SI Io	Plot No.	Length	Breadth	Size (Sq.Mtr.)	Size (Sq.Yds.)	30 Meter @ 5%	Corner @ 5%	SI No	Plot No.	Length	Breadth	S (Sq.
06	106	43.95	21.79	957.67	1145.37	NA	NA	141	141	62.06	30.21	18
07	107	43.95	21.79	957.67	1145.37	NA	NA	142	142	62.06	30.21	18
08	108	43.95	21.79	957.67	1145.37	NA	NA	143	143	62.06	30.21	18
09	109	43.95	21.79	957.67	1145.37	NA	NA	144	144	As Pe	er site	17
10	110	43.95	21.79	957.67	1145.37	NA	NA	145	145	37.85	20.88	7
11	111	43.95	21.79	957.67	1145.37	Yes	Yes	146	146	37.85	20.88	7
12	112	43.95	21.79	957.67	1145.37	Yes	Yes	147	147	37.85	20.88	7
13	113	43.95	21.79	957.67	1145.37	NA	NA	148	148	37.85	20.88	7
14	114	43.95	21.79	957.67	1145.37	NA	NA	149	149	37.85	23.88	S
15	115	43.95	21.79	957.67	1145.37	NA	NA	150	150	37.85	23.88	Š
16	116	43.95	21.79	957.67	1145.37	NA	NA	151	151	37.85	20.88	7
17	117	43.95	21.79	957.67	1145.37	NA	NA	152	152	37.85	20.88	7
18	118	43.95	21.79	957.67	1145.37	NA	NA	153	153	37.85	20.88	7
19	119	37.73	25.15	948.91	1134.90	NA	TBC	154	154	37.85	20.88	7
20	120	97.69	44.42	4339.39	5189.91	NA	TBC	155	155	45.39	25.98	11
21	121	97.69	44.42	4339.39	5189.91	NA	NA	156	156	45.39	25.98	11
22	122	97.69	44.42	4339.39	5189.91	NA	NA	157	157	21.48	45.35	S
23	123	97.69	44.42	4339.39	5189.91	Yes	Yes	158	158	21.48	45.35	S
24	124	97.69	44.42	4339.39	5189.91	Yes	Yes	159	159	21.48	45.35	Š
25	125	97.69	44.42	4339.39	5189.91	NA	NA	160	160	21.48	45.35	ç
26	126	97.69	44.42	4339.39	5189.91	NA	NA	161	161	21.48	45.35	S
27	127	97.69	44.42	4339.39	5189.91	NA	Yes	162	162	13.41	40.32	5
28	128	As Pe	er site	1363.32	1630.53	NA	TBC	163	163	15.09	31.94	4
29	129	22.6	45.35	1024.91	1225.79	NA	NA	164	164	19.28	45.35	8
30	130	22.6	45.35	1024.91	1225.79	NA	NA	165	165	19.28	45.35	8
31	131	22.6	45.35	1024.91	1225.79	NA	NA	166	166	42.4	25.98	11
32	132	22.6	45.35	1024.91	1225.79	NA	NA	167	167	42.4	25.98	11
33	133	22.6	45.35	1024.91	1225.79	NA	NA	168	168	31.36	51.97	16
34	134	22.6	45.35	1024.91	1225.79	NA	TBC	169	169	37.85	24.1	ç
35	135	62.06	30.21	1874.83	2242.30	NA	Yes	170	170	37.85	24.1	S
36	136	62.06	30.21	1874.83	2242.30	NA	NA	171	171	37.85	24.1	S
37	137	62.06	30.21	1874.83	2242.30	NA	NA	172	172	37.85	24.1	S
38	138	62.06	30.21	1874.83	2242.30	NA	NA	173	173	37.85	24.1	ç
39	139	62.06	30.21	1874.83	2242.30	NA	Yes	174	174	37.85	24.1	Š
40	140	62.06	30.21	1874.83	2242.30	NA	Yes	175	175	37.85	24.1	ç

_								
				The Villa	ge Busines	s Park		
r	SI	Plot No.	Dimensio	n (Sq.Mtr.)	Size (Sq.Mtr.)	Size (Sq.Yds.)	PL 30 Meter	C Corner
	No		Length	Breadth	(39.14161.)	(54.145.)	@ 5%	@ 5%
	141	141	62.06	30.21	1874.83	2242.30	NA	NA
	142	142	62.06	30.21	1874.83	2242.30	NA	NA
	143	143	62.06	30.21	1874.83	2242.30	NA	NA
	144	144	As Pe	er site	1776.62	2124.84	NA	Yes
	145	145	37.85	20.88	790.31	945.21	Yes	TBC
	146	146	37.85	20.88	790.31	945.21	Yes	NA
	147	147	37.85	20.88	790.31	945.21	Yes	NA
	148	148	37.85	20.88	790.31	945.21	Yes	NA
	149	149	37.85	23.88	903.86	1081.01	Yes	Yes
	150	150	37.85	23.88	903.86	1081.01	NA	Yes
	151	151	37.85	20.88	790.31	945.21	NA	NA
	152	152	37.85	20.88	790.31	945.21	NA	NA
	153	153	37.85	20.88	790.31	945.21	NA	NA
	154	154	37.85	20.88	790.31	945.21	NA	TBC
	155	155	45.39	25.98	1179.23	1410.36	NA	Yes
	156	156	45.39	25.98	1179.23	1410.36	NA	TBC
	157	157	21.48	45.35	974.12	1165.05	NA	Yes
	158	158	21.48	45.35	974.12	1165.05	NA	NA
	159	159	21.48	45.35	974.12	1165.05	NA	NA
	160	160	21.48	45.35	974.12	1165.05	NA	NA
	161	161	21.48	45.35	974.12	1165.05	NA	NA
	162	162	13.41	40.32	540.69	646.67	NA	NA
	163	163	15.09	31.94	481.97	576.44	NA	NA
	164	164	19.28	45.35	874.35	1045.72	NA	NA
	165	165	19.28	45.35	874.35	1045.72	NA	TBC
	166	166	42.4	25.98	1101.55	1317.46	NA	TBC
	167	167	42.4	25.98	1101.55	1317.46	NA	Yes
	168	168	31.36	51.97	1629.78	1949.22	NA	TBC
	169	169	37.85	24.1	912.19	1090.97	NA	Yes
	170	170	37.85	24.1	912.19	1090.97	NA	NA
	171	171	37.85	24.1	912.19	1090.97	NA	NA
	172	172	37.85	24.1	912.19	1090.97	NA	NA
	173	173	37.85	24.1	912.19	1090.97	NA	NA
	174		37.85	24.1	912.19	1090.97	NA	NA
	175	175	37.85	24.1	912.19	1090.97	NA	NA

The Village Business Park										
		Dimensio	Dimension (Sq.Mtr.)			PLC				
SI No	Plot No.	Length	Breadth	Size (Sq.Mtr.)	Size (Sq.Yds.)	30 Meter @ 5%	Corner @ 5%			
176	176	37.85	24.1	912.19	1090.97	NA	Yes			
177	177	37.85	24.1	912.19	1090.97	Yes	Yes			
178	178	37.85	24.1	912.19	1090.97	Yes	NA			
179	179	37.85	24.1	912.19	1090.97	Yes	NA			
180	180	37.85	24.1	912.19	1090.97	Yes	NA			
181	181	37.85	24.1	912.19	1090.97	Yes	NA			
182	182	37.85	24.1	912.19	1090.97	Yes	NA			
183	183	37.85	24.1	912.19	1090.97	Yes	NA			
184	184	37.85	24.1	912.19	1090.97	Yes	Yes			
185	185	As Pe	er site	1386.68	1658.47	NA	Yes			
186	186	56.2	19.96	1121.75	1341.62	NA	Yes			
187	187	56.2	19.96	1121.75	1341.62	NA	Yes			
		To	tal	262,250	313,651					

Notes	· —		
INOTE.	3.		



Developed by:

Waverly Infrastructure LLP HO 981, 9th Floor, Aggarwal Cyber Plaza -II, Netaji Subhash Place, Pitam Pura, Delhi LLP Identification No - AAC 0838

Site Address:

Chautala Road, Opposite Sector 29, Part 2, HUDA, Panipat (Haryana)

Email: info@tvbp.co.in

Website: www.thevillagebusinesspark.com

RERA registration number HRERA-PKL-PNP-321-2022